## 1. Locations 1-4 MEP Circle




## 2. Locations 1-4 University Garage/ Key Control/ Lot J



## 3. <u>Location 5 – Lot I Floods</u>




## 4. Location 6 - Norse Commons Small Circle




## 5. <u>Location 7 – Norse Commons Crosswalk</u>



### 6. <u>Location 8 – Norse Commons Maintenance Lot</u>



7. <u>Location 9 – Norse Hall Courtyard</u>



8. <u>Location 10 – Norse Commons – Outside Laundry Disconnect (leave base)</u>



### 9. Location 11 – Kentucky Hall Courtyard – (Replace 1 base)




10. <u>Location 12 – Sidewalk down to US Vollyball Court – (Replace 1 base)</u>



### 11. <u>Location 12A – Woodcrest Lot (disconnect & remove 2 fixtures- leave base in place)</u>

a. Note: Woodcrest has been demolished.



12. <u>Location 13 – University Suites main Parking Lot- Q</u>




13. <u>Location 14 – University Suites Courtyard</u>



### 14. Location 15 & 16- Suites- drive down to lot Q (Remove 1 head from first 2 fixtures)


a. New Bases on all 3



15. Location 17 University Suites Circle Drive



16. Location 18 University Suites Circle Drive (disconnect & remove)




17. Location 19 & 19A Operations & Maint Drive to Gravel (revised)



18. Location 20- Operations & Maint Loading Dock




19. Location 21- Operations & Maint Loading Dock (add extra head)



## 20. Location 22- Operations & Maint Main Entrance



21. <u>Location 23- Lot P sidewalks Disconnect & Remove – Save Base</u>





## 22. Location 24- Lot P Parking Lot – (2 head to 2 head) (Revised)



#### 23. Location 25- Lot P Parking Lot (revised)

a. Total count at location is 3 fixtures; demo and remove 1 and replace other 2 with 1 head.








24. Location 26- Lot Y- Parking Lot (Disconnect & Remove)



25. Location 27- Lot L- Parking Lot (1 head to 4 heads)



26. Location 28- Campbell Hall Drive

