#### 1. Locations 1-4 MEP Circle




## 2. Locations 1-4 University Garage/ Key Control/ Lot J



### 3. <u>Location 5 – Lot I Floods</u>




#### 4. Location 6 - Norse Commons Small Circle




#### 5. <u>Location 7 – Norse Commons Crosswalk</u>



#### 6. <u>Location 8 – Norse Commons Maintenance Lot</u>



7. <u>Location 9 – Norse Hall Courtyard</u>



8. <u>Location 10 – Norse Commons – Outside Laundry Disconnect (leave base)</u>



#### 9. Location 11 – Kentucky Hall Courtyard – (Replace 1 base)



10. <u>Location 12 – Sidewalk down to US Vollyball Court – (Replace 1 base)</u>



### 11. <u>Location 13 – University Suites main Parking Lot- Q</u>




## 12. <u>Location 14 – University Suites Courtyard</u>



#### 13. Location 15 & 16- Suites- drive down to lot Q (Remove 1 head from first 2 fixtures)


a. New Bases on all 3



14. Location 17 University Suites Circle Drive




15. Location 18 University Suites Circle Drive (disconnect & remove)




16. Location 19 Operations & Maint Drive to Gravel



17. Location 20- Operations & Maint Loading Dock




18. Location 21- Operations & Maint Loading Dock (add extra head)



#### 19. Location 22- Operations & Maint Main Entrance



20. <u>Location 23- Lot P sidewalks Disconnect & Remove – Save Base</u>



#### 21. Location 24- Lot P Parking Lot – (2 head to 3 head)




22. Location 25- Lot P Parking Lot



23. Location 26- Lot Y- Parking Lot (Disconnect & Remove)



24. Location 27- Lot L- Parking Lot (1 head to 4 heads)



25. Location 28- Campbell Hall Drive

